

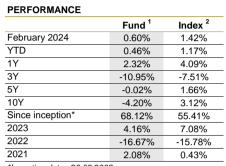
UBAM - EUROPEAN CONVERTIBLE BOND

Monthly Institutional Factsheet | 29.02.2024

Marketing Communication for Professional Investors in Switzerland or Professional Investors as defined by the relevant laws, Fund classification under the Sustainable Financial Disclosure Regulation (SFDR): Article 8

PERFORMANCE & KEY METRICS

ISIN: LU0500231500 (IC - Share EUR), NAV: 120.39 EUR



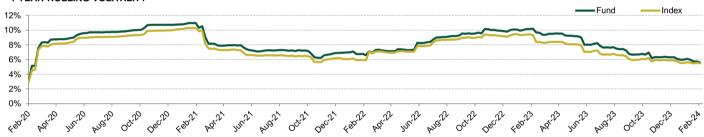
^{*}Inception date : 23.09.2008

The fund is actively managed. Past performance is not a guide to current or future results. See the disclaimer at the end of this document.



*rebased at 100

1 YEAR-ROLLING VOLATILITY



KEY METRICS

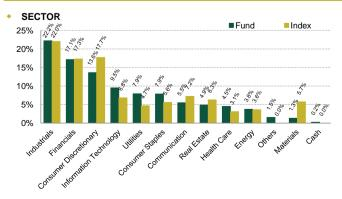
Fund	Index
7.9%	7.3%
34.0%	28.9%
2.97	3.26
1.78	1.97
0.9%	1.2%
9.6%	9.0%
	7.9% 34.0% 2.97 1.78 0.9%

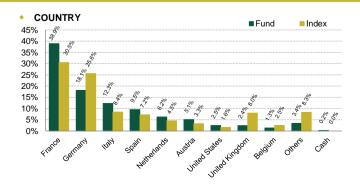
	Fund	Index
Convexity +20%	7.9%	6.7%
Convexity -20%	-5.3%	-4.7%
Spread (in bps)	129	227
Active share	393.8	-
A.U.M. (EUR Mn)	44.23	-

Source: UBP Asset Management (France)*** and Refinitiv as at 29.02.2024

The performance presented includes the past performance of the former master fund, UBAM Convertibles Europe 10-40 since its inception on 23/09/2008 until the launch of the sub-fund UBAM - Europe 10-40 Convertible Bond on 06/04/2010. The sub-fund UBAM - Europe 10-40 Convertible Bond, part of the Luxembourg-domiciled UBAM SICAV, has gone through a series of changes leading to its restructuring from a feeder sub-fund of UBAM Convertibles Europe 10-40 (launched on 06/04/2010) into a sub-fund that invests directly and follows a similar management policy to that of its master sub-fund, UBAM Convertibles Europe 10-40. As of 01/08/2021, UBAM - Europe 10-40 Convertible Bond changed of name to UBAM - European Convertible Bond and absorbed

PORTFOLIO BREAKDOWNS





^{**}Statistic computed over the last 5 years

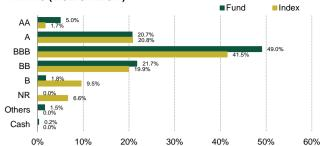
^{***}UBP Asset Management (France), is a subsidiary of Union Bancaire Privée, UBP SA.

^{****} normalised distance to bond floor, including mandatories and options

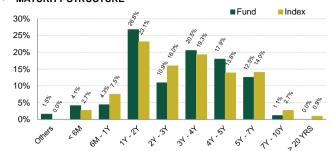
¹ Based on UBAM - European Convertible Bond IC-Share net of fees, EUR, ISIN: LU0500231500.

² The index is the Refinitiv Convertible Europe Hedged (EUR), provided for information purposes only. The investment objective does not aim to replicate the index.

RATING (INCL. SHADOW)



MATURITY STRUCTURE



Source: UBP Asset Management (France) and Refinitiv as at 29.02.2024

The index is the Refinitiv Convertible Europe Hedged (EUR), provided for information purposes only. The investment objective does not aim to replicate the index.

TOP 10 HOLDINGS

		Equity			
Name	Weight	Sensitivity	Country	Sector	Rating
EDENRED EDENFP 14-Jun-2028	4.0%	32.8%	France	Financials	Α
STMICROELECTRONICS NV STM 04-Aug-2027	3.8%	55.7%	France	Information Technology	BBB
PRYSMIAN SPA PRYIM 02-Feb-2026	3.2%	70.0%	Italy	Industrials	BBB
IBERDROLA FINANZAS SAU IBESM 0.8 07-Dec-2027	3.1%	32.8%	Spain	Utilities	Α
VEOLIA ENVIRONNEMENT SA VIEFP 01-Jan-2025	3.1%	48.7%	France	Utilities	BBB
JPMORGAN CHASE BANK NA JPM 10-Jun-2024	3.0%	81.8%	France	Financials	AA
SCHNEIDER ELECTRIC SE SUFP 1.97 27-Nov-2030	2.9%	48.8%	France	Industrials	Α
CELLNEX TELECOM SA CLNXSM 0.5 05-Jul-2028	2.8%	41.6%	Spain	Communication Services	BBB
PIRELLI & C SPA PCIM 22-Dec-2025	2.8%	42.1%	Italy	Consumer Discretionary	BBB
MTU AERO ENGINES AG MTXGR 0.05 18-Mar-2027	2.7%	12.3%	Germany	Industrials	BBB

Total 31.3%

Source: UBP Asset Management (France) and Refinitiv as at 29.02.2024

PERFORMANCE CONTRIBUTION

Period	Return (gros of fees)	Fixed Income	Underlying Equity	Forex	Others
MTD	0.69%	0.08%	0.14%	-0.01%	0.47%
YTD	0.62%	0.25%	-0.29%	-0.02%	0.68%

Source: UBP Asset Management (France) and Refinitiv as at 29.02.2024

Past performance is not a guide to current or future results. See the disclaimer at the end of this document.

PERFORMANCE ATTRIBUTION*

Period	Excess Return	Fixed Income	Underlying Equity	Forex	Others
MTD	-0.73%	0.18%	-0.62%	-0.01%	-0.28%
YTD	-0.55%	0.44%	-0.98%	-0.02%	0.00%

^{*} Relative gross peformance versus the Refinitiv Convertible Europe Hedged (EUR)

Source: UBP Asset Management (France) and Refinitiv as at 29.02.2024

Past performance is not a guide to current or future results. See the disclaimer at the end of this document.

TOP CONTRIBUTORS / DETRACTORS

MAIN CONTRIBUTORS

	Impact
SCHNEIDER ELECTRIC	0.36%
BE SEMICONDUCTOR INDUSTRIES NV	0.32%
PRYSMIAN	0.24%
SAIPEM	0.23%
LVMH	0.15%

MAIN DETRACTORS

	Impact
AMADEUS IT GROUP SA	-0.32%
EDENRED	-0.29%
BNP PARIBAS SA	-0.17%
CELLNEX TELECOM SA	-0.08%
VEOLIA ENVIRON SA	-0.07%

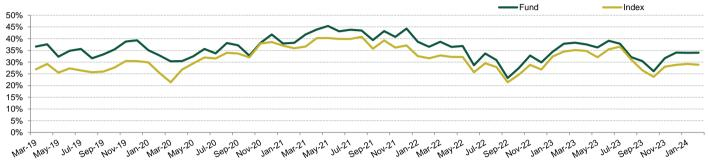
Source: UBP Asset Management (France) and Refinitiv as at 29.02.2024

Past performance is not a guide to current or future results. See the disclaimer at the end of this document.

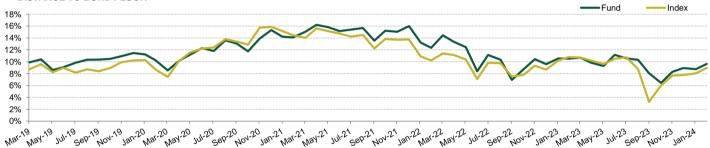
PORTFOLIO DATA

	Feb-24	Jan-24	Dec-23	Nov-23	Oct-23	Sep-23	Aug-23
Top 10 holdings weight	31.3%	31.0%	32.1%	31.6%	34.3%	33.4%	34.0%
Number of convertible bond-like holdings	48	50	49	49	47	47	45
Average rating (incl. shadow)	BBB						
Investment Grade & Cash	74.9%	76.0%	76.6%	75.4%	72.2%	70.7%	72.6%
Convexity +20%	7.9%	8.0%	8.0%	7.4%	6.1%	7.1%	7.8%
Convexity -20%	-5.3%	-5.1%	-5.0%	-4.7%	-3.8%	-4.5%	-5.1%
Implied Volatility	28.8%	23.1%	22.3%	22.7%	25.6%	25.7%	25.8%

EQUITY SENSITIVITY

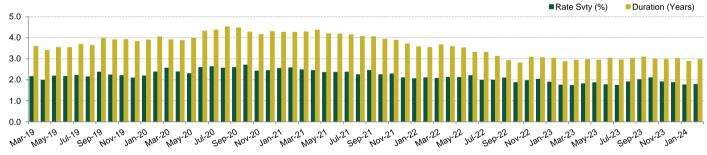


DISTANCE TO BOND FLOOR*



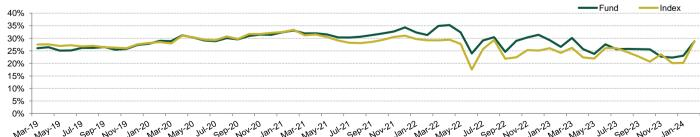
*Important notice: adjustment made in the distance to bond floor metric calculation, to take into account mandatories and listed option holdings. The historic chart has been reviewed accordingly.

DURATION & INTEREST RATE SENSITIVITY

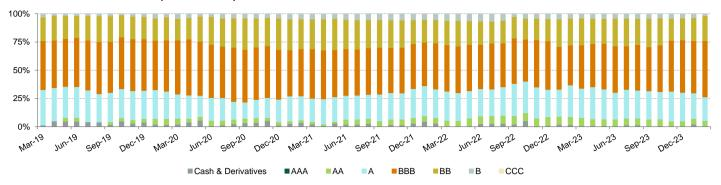


Source: UBP Asset Management (France) and Refinitiv as at 29.02.2024

MPLIED VOLATILITY



PORTFOLIO CREDIT QUALITY (INCL. SHADOW)



Source: UBP Asset Management (France) and Refinitiv as at 29.02.2024

The index is the Refinitiv Convertible Europe Hedged (EUR), provided for information purposes only. The investment objective does not aim to replicate the index.

ESG SECTION

ESG Quality Score and Rating

	Fund	Index
ESG Quality Score	7.5	7.1
Environmental	6.9	6.5
Social	5.1	4.8
Governance	6.5	6.4
ESG Rating	AA	Α

Sources: UBP and MSCI ESG Research LLC – Reproduced by permission; data as at 29.02.2024 ESG Quality Score /10

Weighted Average Carbon Intensity (Tons CO2 / Sales in million of USD)

	Fund	Index
Weight Average Carbon Intensity	116.9	115.2

Source: @2024 MSCI ESG Research LLC - Reproduced by permission; data as at 29.02.2024

Although UBP SA's information providers, including without limitation, MSCI ESG Research LLC and its affiliates (the "ESG Parties"), obtain information from sources they consider reliable, none of the ESG Parties warrants or guarantees the originality, accuracy and/or completeness of any data herein. None of the ESG Parties makes any express or implied warranties of any kind, and the ESG Parties hereby expressly disclaim all warranties of merchantability and fitness for a particular purpose, with respect to any data herein. None of the ESG Parties shall have any liability for any errors or omissions in connection with any data herein. Further, without limiting any of the foregoing, in no event shall any of the ESG Parties have any liability for any direct, indirect, special, punitive, consequential or any other damages (including lost profits) even if notified of the possibility of such damages.

APPENDIX

ESG Rating

The ESG Rating is derived from ESG Quality Score. The score is mapped to a seven-letter scale: best (AAA) to worst (CCC). The ESG Quality Score is mapped to a Letter Rating as follows: [8.6,10] -> AAA; [7.1, 8.6] -> AA; [5.7, 7.1] -> A; [4.3, 5.7] -> BBB; [2.9, 4.3] -> BB; [1.4, 2.9] -> B, [0; 1.4] -> CCC.

ESG Quality Score

The ESG Quality Score represents either the ESG Ratings Final Industry-Adjusted Score or Government Adjusted ESG Score of the issuer. ESG Ratings indicate how well an issuer manages its most material ESG risks relative to sector peers. Government Ratings indicates overall environmental, social, and governance (ESG) performance of a region. While the three underlying scores (Environmental, Social, Governance) are absolute scores, the ESG Quality Score is relative to industry/regional peers and thus cannot be easily deducted from the three underlying scores.

Environmental Score

The ESG Environmental Score represents either the Intangible Value Assessment (IVA) Environmental Pillar Score or Government Rating Environmental Pillar Score of the issuer. The score indicates how well an issuer manages its environmental issues. Score ranges from 0-10. The Environmental Pillar Score represents the weighted average of all Key Issues that fall under the Environment Pillar.

Social Score

The ESG Social Score represents either the Intangible Value Assessment (IVA) Social Pillar Score or Government Rating Social Pillar Score of the issuer. The score indicates how well an issuer manages its social issues. Score ranges from 0-10. The Social Pillar Score represents the weighted average of all Key Issues that fall under the Social Pillar.

Governance Score

The ESG Governance Score represents either the Intangible Value Assessment (IVA) Governance Pillar Score or Government Rating Governance Pillar Score of the issuer. The score indicates how well an issuer manages its governance issues. Score ranges from 0-10. The Governance Pillar Score represents the weighted average of all Key Issues that fall under the Governance Pillar.

GENERAL INFORMATION

Name	UBAM - European Convertible Bond	Applicable Management fee ¹	AC EUR: 0.90% IC EUR: 0.60% UC EUR: 0.60%
Legal form	Sub-fund of UBAM, Luxembourg Domiciled SICAV, UCITS	Registered Countries ²	AT, CH, DE, DK, ES, FI, FR, IT, LU, NL, NO, SE, UK, SG
Base Currency	EUR	ISIN	AC EUR LU0500231252 IC EUR: LU0500231500 UC EUR: LU0862306239
Currency Hedged Share Classes	CHF, GBP, USD, SEK	Bloomberg Ticker	AC EUR UBEUACE LX IC EUR: UBEUICE LX
Cut-off time	13:00 (LU time)	Investment Manager	Union Bancaire Gestion Institutionnelle (France) SAS
Inception date	23/09/2008	Depositary Bank	BNP Paribas S.A. Luxembourg Branch
Minimum Investment	None	Administrator	CACEIS Bank, Luxembourg Branch
Liquidity	Daily		

¹ Main share classes mentioned. Other share classes are available. U: RDR compliant share class. C: Capitalisation share class.

DISCLAIMER

This is a marketing document and is intended for informational and/or marketing purposes only. It is intended to be used only by the person(s) to whom it was delivered. It may not be reproduced (in whole or in part) or delivered, given, sent or in any other way made accessible, to any other person without the prior written approval of Union Bancaire Privée. UBP SA or any entity of the UBP Group (UBP). This document reflects the opinion of UBP as of the date of issue. This document is for distribution, only to persons who are Professional clients in Switzerland or Professional clients in Switzerla

Investment to the Control of the ESG and the Control of the ESG Parties makes any express or implient expressions. Which are possibility of such data providers which may prove to be incorrect or incomplete. Although UBP applies a proven selection process of such third-party providers, its processes and proprietary ESG methodologies. Most of the ESG actors information is based on historical data that they may not reflect the future ESG performance or risks of the investments. ESG information providers kilhough Union Bancaire Prive, UBP SA, ESG information providers without providers kilhough Union Bancaire Prive, UBP SA, ESG information providers without providers kilhough Union Bancaire Prive, UBP SA, ESG information providers without providers kilhough Union Bancaire Prive, UBP SA, ESG information providers without providers kilhough Union Bancaire Prive, UBP SA, ESG information providers without providers kilhough Union Bancaire Prive, UBP SA, ESG information providers kilhough Union Bancaire Prive, UBP SA, ESG information providers kilhough Union Bancaire Prive, UBP SA, ESG information providers kilhough Union Bancaire Prive, UBP SA, and the UBP SC Parties warrants or guarantees the originality, accuracy and/or completeness of any data herein. None of the ESG Parties warrants or guarantees the originality, accuracy and/or completeness of any data herein. None of the ESG Parties warrants or approved the ESG Parties warrants or approved to any data herein. None of the ESG Parties warrants or approved to any data herein. None of the ESG Parties warrants or approved to any data herein. None of the ESG Parties warrants or approved to any data herein. None of the ESG Parties warrants or approved to any data herein. None of the ESG Parties warrants or approved to any data herein. None of the ESG Parties warrants or approved to any data herein. None of the ESG Parties warrants or approved to any data herein. None of the ESG Parties warrants or approved to any data herein. None of the ESG Parties warrants or approved

This content is being made available in the following countries:

Switzerland: UBP is authorised and regulated in Switzerland by the Swiss Financial Market Supervisory Authority (FINMA). The head office is Union Bancaire Privée, UBP SA, 96-98 rue du Rhône, P.O. Box 1320, 1211 Geneva 1, Switzerland. ubp@ubp.com | www.ubp.com

United Kingdom: UBP is authorised in the United Kingdom by the Prudential Regulation Authority (PRA) and is subject to regulation by the Financial Conduct Authority (FCA) and limited regulation by the PRA

France: Sales and distribution are carried out by Union Bancaire Gestion Institutionnelle (France) SAS, a management company licensed by the French Autorité des Marchés Financiers, - licence n° AMF GP98041; 116, av. des Champs Elysées I 75008 Paris, France T +33 1 75 77 80 80 Fax +33 1 44 50 16 19 www.ubpamfrance.com

Luxembourg: through UBP Asset Management (Europe) S.A., a Management Company authorised under Chapter 15 of the Law of 17 December 2010 relating to undertakings for collective investment (the "2010 Law") and an Alternative Investment Fund Manager authorised under the Law of 12 July 2013 (the "AIFM Law"), which manages undertakings for collective investment subject to Part I of the 2010 law and other types of funds which qualify as alternative investment funds. 287-289, route d/Arion P.O. Box 79 1150 Luxembourg T + 352 228 007 1: F + 352 228 007 2:1.

Hong Kong: UBP Asset Management Asia Limited (CE No.: AOB278) is licensed with the Securities and Futures Commission to carry on Type 1 – Dealing in Securities, Type 4 – Advising on Securities and Type 9 – Asset Management regulated activities. The document is intended only for institutional or Corporate Professional Investor and not for public distribution. The contents of this document have not been reviewed by the Securities and Futures Commission in Hong Kong. Investment involves risks. Past performance is not indicative of future performance. Investors should refer to the fund prospectus for further details, including the product features and risk factors. The document is intended only for Institutional Professional Investor and not for public distribution. The contents of this document all professional entry in the contents of this document are for general information only and are not advice. The information does not take into account yee specific investment objectives, financial situation and investment needs and is not designed as a substitute for professional advice. You should seek independent professional advice regarding the suitability of an investment product, taking into account your specific investment objectives, financial situation and investment needs before making an investment. The contents of this document and any attachments/links contained in this document have been prepared in good faith. UBP Asset Management Asia Limited (UBP AM Asia) and all of its affiliates accept no liability for any errors or orimissions. Please note that the information may also have become outdated since its publication. UBP AM Asia makes no representation that such information is accurate, reliable or complete. In particular, any information sourced from third parties is not necessarily endorsed by UBP AM Asia, and UBP AM Asia has not checked the accuracy or completeness of such third-party information.

Singapore: This document is intended only for accredited investors and institutional investors as defined under the Securities and Futures Act (Cap. 289 of Singapore) ("SFA"). Persons other than accredited investors or institutional investors (as defined in the SFA) are not the intended recipients of this document and must not act upon or rely upon any of the information in this document. The financial products or services to which this material relates will only be made available to clients who are accredited investors or institutional investors under the SFA. This document and any other document or material in connection with the MSA. Accordingly, this document and any other document or material in connection with the MSA. Accordingly, this document and any other document or material in connection with the MSA. Accordingly, this document and any other document or material in connection with the MSA. Accordingly, this document and any other document or material in connection with the SFA. This document and any other document or material in connection with the material

Any subscriptions not based on the funds' latest prospectuses, KIDs or KIIDs (as appropriate), annual or semi-annual reports or other relevant legal documents (the "Funds' Legal Documents") shall not be acceptable. The KID is also available in the local language of each country where the share class is registered and available on UBP Website: https://www.ubp.com/en/funds.html. The Funds' Legal Documents may be obtained free of charge from Union Bancaire Privée, UBP SA, 96-98 rue du Rhône, P.O. Box 1320, 1211 Geneva 1, Switzerland (UBP), from UBP Asset Management (Europe) SA, 287-289 route d'Arlon, 1150 Luxembourg, Grand Duchy of Luxembourg, and from Union Bancaire Sestion Institutionnelle (France) SAS, 116 avenue des Champs-Elysées, 75008 Paris, France. The English version of the prospectus of the Fund as well as a summary of investor rights associated with an investment in the Fund are available on www.ubp.com. The fund's management company may decide to terminate or cause to terminate the arrangements made for the marketing of its collective investment undertakings in accordance with Article 93a of Directive 2009/65/EC.

²Depending on the country, certain share classes may or may not be registered for public distribution. The registered share classes are recorded in a Key Investor Information Document (KIID). Investors are invited to inform themselves about the registered share classes or to request copies of the relevant KIIDs from the fund's headquarters, the general distributor (Union Bancaire Privée, UBP SA, Geneva), or from the local representative for their country.